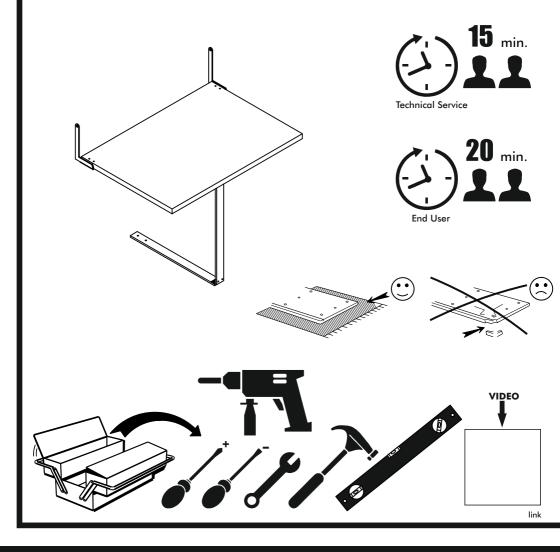


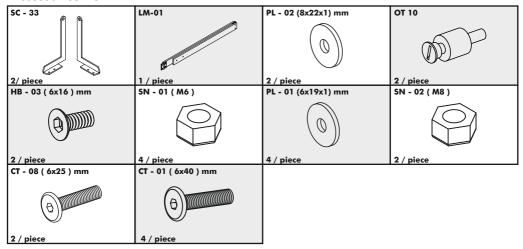
1101D- HAPPY OPTIONEL DESK

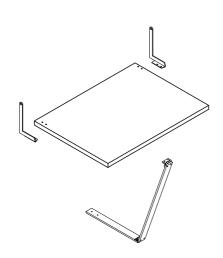




Track Title		(inch)			(mm)			
	Piece	Thickness	Length	Width	Piece	Thick	Height	Most
DESK		1,18	36,77	23,62	1	30	934	600

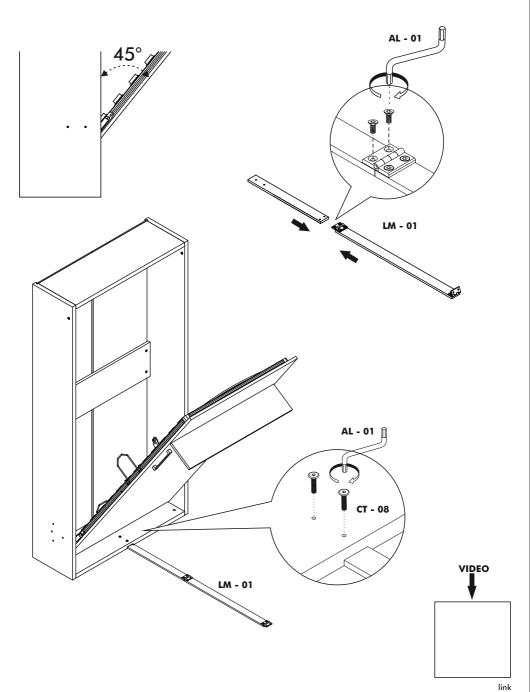
Accessories List

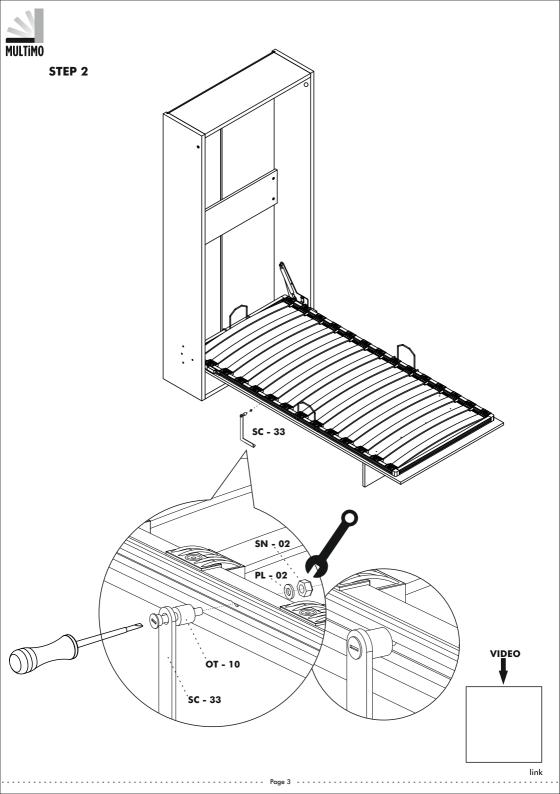






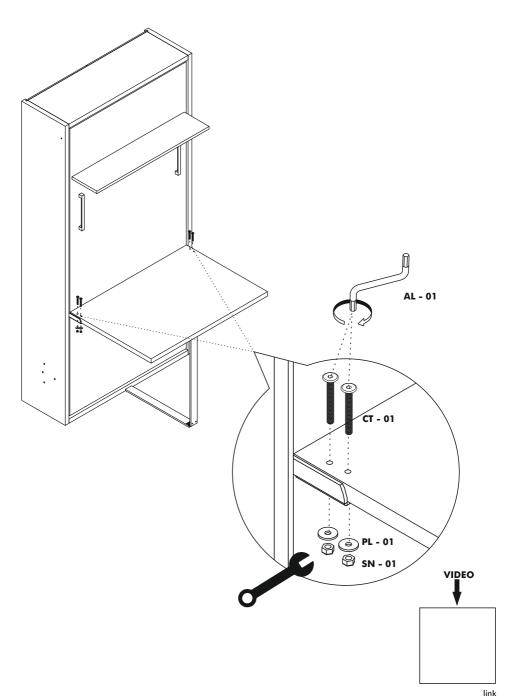
STEP 1





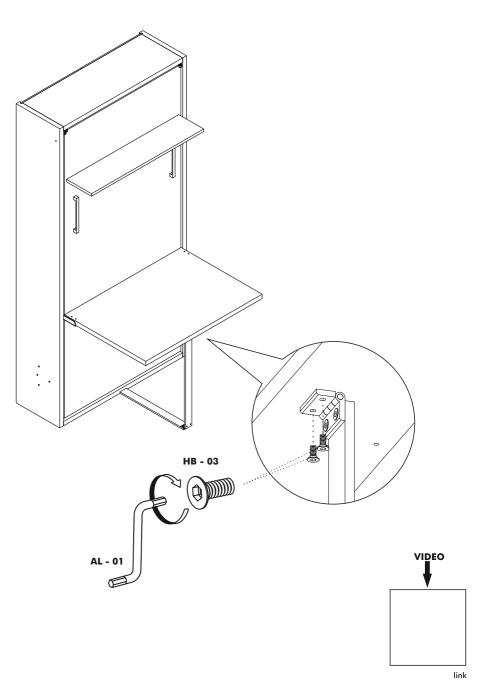


STEP 3





STEP 4





ATTENTION / HOW TO / READ ME / OWNER'S GUIDE

- 1. When mounting on a regular drywall, furniture must be fastened to wood or metal studs. Solid walls made of brick, concrete or similar strong material are also accaptable. Do not mount furniture to paper-mache or sheet rock like material without properly aaixing to stud.
- 2. For safety and product longevity you must periodically inspect the mounting and mechanical connections for integrity and tightness. Confirm hardware remains properly affixed and connections snug.
- 3. Wall Bed mattress thickness may not exceed 8 inch. Take care to remove pillows and excess blankets before closing. Doing so keeps mechanism free of obstruction and unnecessary stress.
- 4. Do not lean or rest heavy objects on side or top of furniture. This may cause balance issues and compromise the integrity of your mounting connections.
- 5. Please use the furniture's beds, desks and shelving as intended. Not designed to be sat, stood, leaned, jumped (etc) on. Improper use may cause personal injury and damage to property.
- 6. With seasonal humidity change you must inspect interior and exterior of furniture.
- 7. Single, Twin, Twin XL beds accommodate the weight of one person. Improperly sleeping more than one person risks injury to person and damage to property.
- 8. Before any un-mounting or disassembly please contact Multimo for technical support and instruction. Failure to properly detach risks injury to person and damage to property.
- 9. For Bunk Beds:
- a. Always use provided ladder when accessing top bunk.
- b. Be slow, careful and aware of surroundings when opening top bunk.
- c. Do not horseplay. Beds are to be slept on only.
- d. Some have legs that fully extend when open- be aware of where the leg is and will be.



www.multimo.com